ComfortSmart Sliding Windows



Code Prefix: WTBSL

Size Co	de			06	07	09	11	12	15	16	18	21	24	18	21	24	27	15	18	21	24	27
	Stud Op	pening (mn	n)	630	750	870	1110	1230	1470	1590	1830	2190	2430	1830	2190	2430	2730	1470	1830	2190	2430	2730
		Overall F Size (mm		610	730	850	1090	1210	1450	1570	1810	2170	2410	1810	2170	2410	2710	1450	1810	2170	2410	2710
			Brick Size	2.5	3	3.5	4.5	5	6	6.5	7.5	9	10	7.5	9	10	11	6	7.5	9	10	11
05	544	514	5																			
09	884	854	8.5																			
10	1057	1027	10					→								_				 		
12	1230	1200	12																	`		
14	1402	1372	14																			
15	1573	1543	15.5																			
18	1830	1800*	18		Г	$\overline{}$	7			Γ	$\overline{}$	٦									\Box	
20	2087	2057*	20.5																			
21	2140	2110*	21			→					→				→	 ←				← →		
23	2345	2315**	23				_				\perp	4									Щ	
24	2398	2368**	24		L					L	<u> </u>											

- · Available in 20mm double glazing.
- Size charts are provided as a guide only, images may not reflect the exact proportions of the product you specify.
- · Images represent the external view of the product.
- Sizes shown are the standard offering for N2 areas, specific size limitations or alternative options may be applicable for other wind categories.
- For windows with 3 lites across there are two options: all equal lites or quarter/half/quarter.
- *Sash Height for 1800/2057/2110 is 1277.
- **Sash Height for 2315/2368 is 1448.

ComfortSmart Sliding Doors



Code Prefix: DTBSL

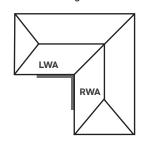
Size Co	de			14	18	21	24	27	30	32	36	28	29	30	32	36	43	48
	Stud Op	ening (mm	1)	1470	1830	2190	2430	2707	3031	3247	3607	2875	3010	3035	3223	3595	4315	4795
		Overall R Size (mm		1450	1810	2170	2410	2687	3011	3227	3587	2855	2990	3015	3203	3575	4295	4775
			Brick Size	6	7.5	9	10	11	12.5	13.5	15	12	12.5	12.5	13.5	15	18	20
21	2125	2110	21		-					→				•		→		
24	2380	2365	24															

- · Available in 20mm double glazing.
- · Water penetration rating of 200pa maximum.
- Size charts are provided as a guide only, images may not reflect the exact proportions of the product you specify.
- · Images represent the external view of the product.
- Sizes shown are the standard offering for N2 areas, specific size limitations or alternative options may be applicable for other wind categories.

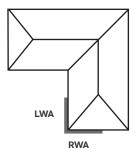
Corner Door Option:

- Available in either 2/2 panel (sliding) or 3/3 panel (stacking) configurations.
- · Available standard heights are 2110mm & 2365mm.
- 2 panel sliding internal or external corner doors maximum nominal width is 2410mm.
- Panels are available in Left Wing Active (LWA) or Right Wing Active (RWA) configurations. The active panel is selected as viewed from outside. The active panel will open first and includes the handle and lock.

Internal Sliding Corner Door



External Sliding Corner Door



ComfortSmart Stacking Doors



Code Prefix: DTBSK

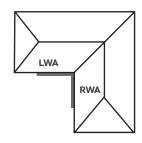
Size Code				18	21	24	27	30	32	36	42			17		53	
	Stud Opening	(mm)		1830	2153	2414	2693	3017	3233	3593	4237		47	759		5317	
		Overall Revea Size (mm)	ıl	1810	2133	2394	2673	2997	3213	3573	4217		47	39		5297	
			Brick Size	7.5	9	10	11	12.5	13.5	15	17.5		2	10		22	
21	2140	2110	21									•	4	-	-		
24	2395	2365	24												ŕ		

- · Available in 20mm double glazing.
- · Water penetration rating of 200pa maximum.
- Size charts are provided as a guide only, images may not reflect the exact proportions of the product you specify.
- · Images represent the external view of the product.
- Sizes shown are the standard offering for N2 areas, specific size limitations or alternative options may be applicable for other wind categories.

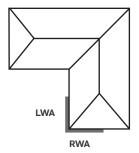
Corner Door Option:

- Available in either 2/2 panel (sliding) or 3/3 panel (stacking) configurations.
- · Available standard heights are 2110mm & 2365mm.
- 3 panel stacking internal or external corner doors maximum nominal width is 3573mm.
- Panels are available in Left Wing Active (LWA) or Right Wing Active (RWA) configurations. The active panel is selected as viewed from outside. The active panel will open first and includes the handle and lock.

Internal Stacking Corner Door



External Stacking Corner Door



ComfortSmart Ultra Awning Windows



Size Co	de			04	06	07	09	11	12	12	15	16	18	21	24	18	21	24	27
	Stud Op	pening (mm	1)	470	630	750	870	1110	1230	1230	1470	1590	1830	2190	2430	1830	2190	2430	2730
		Overall R Size (mm		450	610	730	850	1090	1210	1210	1450	1570	1810	2170	2410	1810	2170	2410	2710
			Brick Size	2	2.5	3	3.5	4.5	5	5	6	6.5	7.5	9	10	7.5	9	10	11
18	1830	1800*	18																
20	2087	2057*	20.5					7											
21	2140	2110*	21				_					<u> </u>							
23	2345	2315**	23																



- · Additional configurations up to 6 lites across available.
- · Available in 20mm & 24mm double glazing.
- Size charts are provided as a guide only, images may not reflect the exact proportions of the product you specify.
- · Images represent the external view of the product.
- Sizes shown are the standard offering for N2 areas, specific size limitations or alternative options may be applicable for other wind categories.
- *Sash Height for 1800/2057/2110 is 1290.
- **Sash Height for 2315 is 1461.

ComfortSmart Ultra Awning Windows - Multi Transom



Size Co	de			06	07	09	11	12	15	18	21	24	27
	Stud Op	pening (mm	n)	630	750	870	1110	1230	1470	1830	2190	2430	2730
		Overall R		610	730	850	1090	1210	1450	1810	2170	2410	2710
			Brick Size	2.5	3	3.5	4.5	5	6	7.5	9	10	11
05	544	514	5										
07	730	700	7										
10	1057	1027	10										
12	1230	1200	12										
14	1402	1372	14										
14	1402	1372	14										
15	1573	1543	15.5										
18	1830	1800	18										
20	2087	2057	20.5										
20	2087	2057	20.5										
23	2345	2315	23										

- · Available in 20mm & 24mm double glazing.
- Size charts are provided as a guide only, images may not reflect the exact proportions of the product you specify.
- · Images represent the external view of the product.
- Sizes shown are the standard offering for N2 areas, specific size limitations or alternative options may be applicable for other wind categories.

ComfortSmart Ultra Awning Windows - No Transom



Size Cod	de			04	06	07	09	11	12	12	15	16	18	21	24	18	21	24	27	21	24	27
	Stud Op	ening (mn	n)	470	630	750	870	1110	1230	1230	1470	1590	1830	2190	2430	1830	2190	2430	2730	2190	2430	2730
		Overall F Size (mm		450	610	730	850	1090	1210	1210	1450	1570	1810	2170	2410	1810	2170	2410	2710	2170	2410	2710
			Brick Size	2	2.5	3	3.5	4.5	5	5	6	6.5	7.5	9	10	7.5	9	10	11	9	10	11
05	544	514	5																			
09	884	854	8.5																			
10	1057	1027	10																			
12	1230	1200	12			$\overline{}$		7									/					
14	1402	1372	14							\	\								/	$ \ \ \ $		$ \setminus / $
15	1573	1543	15.5									/					/	\	. /			
18	1830	1800	18				<u>/</u>				V	<u> </u>							\bigvee			
20	2087	2057	20.5																			
21	2140	2110	21																			
23	2345	2315	23																			



- · Additional configurations up to 6 lites across available.
- · Available in 20mm & 24mm double glazing.
- Size charts are provided as a guide only, images may not reflect the exact proportions of the product you specify.
- · Images represent the external view of the product.
- Sizes shown are the standard offering for N2 areas, specific size limitations or alternative options may be applicable for other wind categories.

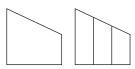
ComfortSmart Ultra Fixed Windows



Size Co	de			04	06	09	12	15	18	21	24	27	30	32	36	40	42	09	12	15	18	21	24	27	30	32	36	40	42
	Stud Op	ening (mm	n)	470	630	870	1230	1470	1830	2190	2430	2730	3030	3270	3630	4020	4230	870	1230	1470	1830	2190	2430	2730	3030	3270	3630	4020	4230
		Overall R		450	610	850	1210	1450	1810	2170	2410	2710	3010	3250	3610	4000	4210	850	1210	1450	1810	2170	2410	2710	3010	3250	3610	4000	4210
			Brick Size	2	2.5	3.5	5	6	7.5	9	10	11	12.5	13.5	15	16.5	17.5	3.5	5	6	7.5	9	10	11	12.5	13.5	15	16.5	17.5
05	544	514	5																										
09	884	854	8.5																										
10	1057	1027	10									\neg																	
12	1230	1200	12																										
14	1402	1372	14													////	,,,,												
15	1573	1543	15.5																										
18	1830	1800	18																										
20	2087	2057	20.5																										
21	2140	2110	21																										,,,,,
23	2345	2315	23																					111					
24	2400	2370	24																		(////	////						
27	2730	2700	27							////		<u> </u>							////										
30	3030	3000	30															////											
40	4030	4000	40																										



- · Additional configurations up to 6 lites across available.
- · Available in 20mm & 24mm double glazing.
- Size charts are provided as a guide only, images may not reflect the exact proportions of the product you specify.
- · Images represent the external view of the product.
- Sizes shown are the standard offering for N2 areas, specific size limitations or alternative options may be applicable for other wind categories.
- Raked windows are available, speak to your sales consultant about size limitations:



ComfortSmart Ultra Hinged Doors



Code Prefix: DTBHD

Size Code						08	09	10	11	15	17	19	21	xx	XX	xx	xx
	Stud Ope	ning (mm)				783	913	1028	1128	1437	1697	1927	2127	Variable	Variable	Variable	Variable
		Overall Re	veal Size (m	nm)		768	898	1013	1113	1422	1682	1912	2112	Variable	Variable	Variable	Variable
			External N	/letal Size (n	nm)	768	898	1013	1113	1422	1682	1912	2112	2433 (max)*	3432 (max)*	3753 (max)*	4752 (max)*
				Panel Size	e (mm)	646	776	891	991	646 x 2	776 x 2	891 x 2	995 x 2	Variable	Variable	Variable	Variable
					Brick Size	3	3.5	4	4.5	6	7	8	9	XX	XX	XX	XX
21	2140	2120	2120	2022	21												
24	2390	2370	24														

- · Available in 24mm double glazing.
- · Water penetration rating of 200pa maximum.
- Size charts are provided as a guide only, images may not reflect the exact proportions of the product you specify.
- · Images represent the external view of the product.
- Sizes shown are the standard offering for N2 areas, specific size limitations or alternative options may be applicable for other wind categories.
- · Maximum 4 transoms for sidelites.
- *Maximum sidelite frame width is 1320mm wide.

ComfortSmart Ultra Sliding Doors



Code Prefix: DTBSL

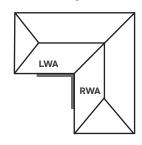
Size Code				14	18	21	24	27	30	27	30	32	36	40	45	28	29	30	32	36	43	48	53	59
	Stud Opening	(mm)		1470	1830	2190	2430	2730	3030	2707	3031	3247	3607	4043	4493	2875	3010	3035	3223	3595	4315	4795	5364	5964
		Overall Revea Size (mm)	d	1450	1810	2170	2410	2710	3010	2687	3011	3227	3587	4023	4473	2855	2990	3015	3203	3575	4295	4775	5344	5944
			Brick Size	6	7.5	9	10	11	12.5	11	12.5	13.5	15	16.5	18.5	12	12.5	12.5	13.5	15	18	20	22	24
21	2125	2110	21					7							7				Τ	T				
24	2380	2365	24			→							→						←		→			
26	2675	2660	26																					

- · Available in 24mm double glazing.
- · Water penetration rating of 200pa maximum.
- Size charts are provided as a guide only, images may not reflect the exact proportions of the product you specify.
- · Images represent the external view of the product.
- Sizes shown are the standard offering for N2 areas, specific size limitations or alternative options may be applicable for other wind categories.

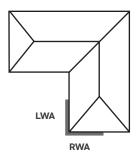
Corner Door Option:

- Available in either 2/2 panel (sliding) or 3/3 panel (stacking) configurations.
- · Available standard heights are 2110mm, 2365mm & 2660mm.
- 2 panel sliding internal or external corner doors maximum nominal width is 3010mm.
- Panels are available in Left Wing Active (LWA) or Right Wing Active (RWA) configurations. The active panel is selected as viewed from outside. The active panel will open first and includes the handle and lock.

Internal Sliding Corner Door



External Sliding Corner Door



ComfortSmart Ultra Stacking Doors



Code Prefix: DTBSK

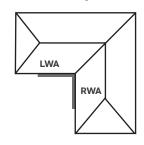
Size Code				18	21	24	27	30	32	36	40	45	42	47	53	64
	Stud Opening	j (mm)		1830	2153	2414	2693	3017	3233	3593	4043	4493	4237	4759	5317	6368
		Overall Revea Size (mm)	I	1810	2133	2394	2673	2997	3213	3573	4023	4473	4217	4739	5297	6348
			Brick Size	7.5	9	10	11	12.5	13.5	15	16.5	18.5	17.5	20	22	26
21	2125	2110	21						ı	_				ı		
21	2123	2110	21													
24	2380	2365	24				→	→					-	←	→	→
26	2675	2660	26													

- · Available in 24mm double glazing.
- · Water penetration rating of 200pa maximum.
- Size charts are provided as a guide only, images may not reflect the exact proportions of the product you specify.
- · Images represent the external view of the product.
- Sizes shown are the standard offering for N2 areas, specific size limitations or alternative options may be applicable for other wind categories.

Corner Door Option:

- Available in either 2/2 panel (sliding) or 3/3 panel (stacking) configurations.
- · Available standard heights are 2110mm, 2365mm and 2660mm.
- 3 panel stacking internal or external corner doors maximum nominal width is 4473mm.
- Panels are available in Left Wing Active (LWA) or Right Wing Active (RWA) configurations. The active panel is selected as viewed from outside. The active panel will open first and includes the handle and lock.

Internal Stacking Corner Door



External Stacking Corner Door

